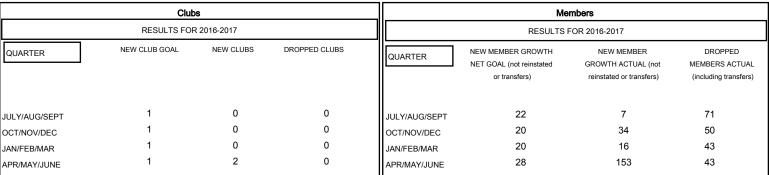


## MONTHLY MEMBERSHIP PROGRESS REPORT

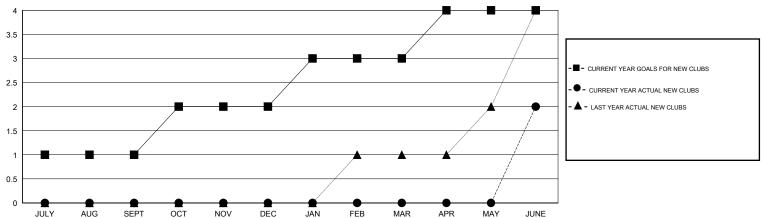
District 20 R1

Results as of: 6/30/2017

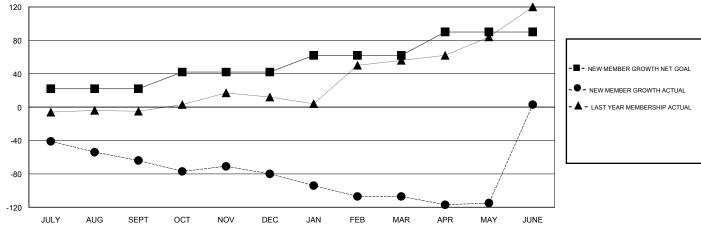




## GOALS AND ACTUAL NEW CLUBS CUMULATIVE



## GOALS AND ACTUAL MEMBERS CUMULATIVE



DROPPED CLUBS: 0  DROPPED MEMBERS		23 CLUBS OF 37 ADDED 1 OR MORE NEW MEMBERS	GENDER DISTR MALE FEMALE	688 (64.42%) 380 (35.58%)	
DECEASED	12	CLICK HERE FOR CUMULATIVE MEMBERSHIP DATA	TOTAL FAMILY UNIT MEMBERS		183
CLUB CANCELLED OTHER	0 195		FAMILY MEMBERS PAYING HALF DUES		95
TOTAL	207				